PRODUCT SPECIFICATION

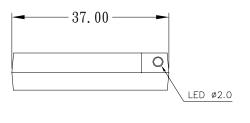
COSMO
ELECTRONICS CORPORATION

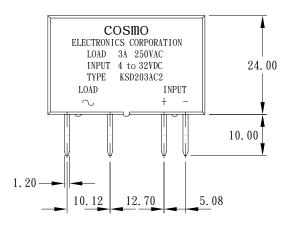
SOLID STATE RELAY:

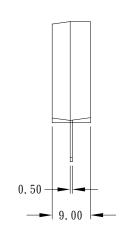
KSD203AC2

NO. 58022203 SHEET 1 OF 3 REV. 5

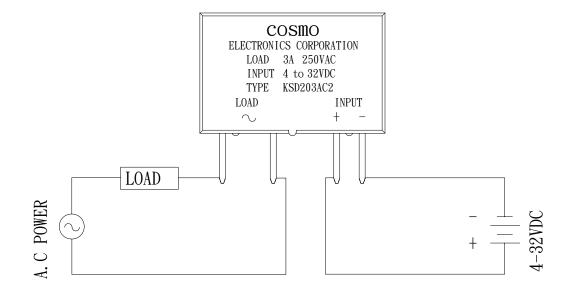
1. OUTSIDE DIMENSION: UNIT (mm)







2. SCHEMATIC: TOP VIEW



PRODUCT SPECIFICATION

cosmo
ELECTRONICS CORPORATION

SOLID STATE RELAY : **KSD203AC2**

NO. 58022203 SHEET 2 OF 3

REV. 5

3.Absolute Maximum Ratings

(Ta=25°ℂ)

ate maximum ramige			(1a=20 C)
Parameter		Rating	Unit
Input signal voltage	VIN	4~32	VDC
Drop-out voltage	Vdo	1	VDC
RMS on-state current	I _T	3	Arms
Peak one cycle surge current	Isurge	30	Α
Repetitive peak-off state voltage	VDRM	600	V
Operating frequency	f	47~70	Hz
Critical rate of rise of on-state current	di/dt	50	A/us
Load supply voltage	Vout	250	Vrms AC
Isolation voltage input to output		4000	Vrms
Operating temperature		-30~100	$^{\circ}\!\mathbb{C}$
Storage temperature		-30~125	$^{\circ}\!\mathbb{C}$
Soldering temperature 10 sec		260	$^{\circ}\!\mathbb{C}$
	Input signal voltage Drop-out voltage RMS on-state current Peak one cycle surge current Repetitive peak-off state voltage Operating frequency Critical rate of rise of on-state current Load supply voltage Isolation voltage input to output Operating temperature Storage temperature	Parameter Symbol Input signal voltage VIN Drop-out voltage Vdo RMS on-state current I _T Peak one cycle surge current Isurge Repetitive peak-off state voltage VDRM Operating frequency f Critical rate of rise of on-state current di/dt Load supply voltage Vout Isolation voltage input to output Viso Operating temperature Topr Storage temperature Tstg	Parameter Symbol Rating Input signal voltage Vin 4~32 Drop-out voltage Vdo 1 RMS on-state current I _T 3 Peak one cycle surge current Isurge 30 Repetitive peak-off state voltage VDRM 600 Operating frequency f 47~70 Critical rate of rise of on-state current di/dt 50 Load supply voltage Vout 250 Isolation voltage input to output Viso 4000 Operating temperature Topr -30~100 Storage temperature Tstg -30~125

4. Electrical Characteristics

(Ta=25°ℂ)

	Parameter	Symbol	Conditions	MIN	TYP	MAX	Unit
	Pick-up voltage	Vpu	It=1Arms			4	VDC
Input	Input current	lin	Vin=4~32V	5		12	mA
Output	On-state voltage	V _T	I _T =1Arms			1.5	Vrms
	Operating current	lop	Vout=240vrms	50			mArms
	Leakage current	lleak	Vout=240vrms			7	mArms
	Critical rate of rise of	dv/dt		50	200		V/us
	off-state voltage						
	Zero-cross voltage	Vox			YES		
	Load Voltage Rating	Vout	I _T =50mArms MIN	50		280	VAC
Minimum t	rigger current	IFT	V _{DRM} =600V			10	mA
Isolation re	esistance input to output	Riso	DC500V	10			$\mathbf{G}\Omega$
Turn-on tin	ne	Ton	60Hz AC			8.3	mS
Turn-off tim	ne	Toff	60Hz AC			8.3	mS
Thermal re	sistance	Rth					
(between j	unction and case)	(j-c)I				1.3	°C/W

PRODUCT SPECIFICATION

COSMO ELECTRONICS CORPORATION

SOLID STATE RELAY:

KSD203AC2

NO. 58022203 REV. SHEET 3 OF 3 5

Application Notice

The statements regarding the suitability of products for certain types of applications are based on cosmo's knowledge of general applications of cosmo products. Such statements are not binding statements about the suitability of products for a particular application. It is the customer's responsibility to verify the specifications are suitable for use in a particular application. Customers are solely responsible for all aspects of their own product design or applications. The parameters provided in the datasheet may vary in different applications and performance may vary over time. All operating parameters (including typical parameters) must be validated by customer's technical experts for different applications. cosmo assumes no liability for customer' product design or applications. Product specifications do not expand or otherwise change cosmo's terms and conditions of purchase, including but not limited to the warranty expressed therein.

When using cosmo products, please comply with safety standards and instructions. cosmo has no liability and responsibility to the damage caused by improper use of the instructions specified in the specifications.

cosmo products are designed for use in general electronic equipment such as telecommunications, office automation equipments, personal computers, test and measurement equipments, consumer electronics, industrial control, instrumentation, audio, video.

cosmo devices shall not be used in equipment that requires higher level of reliability and safety, such as nuclear power control equipment, telecommunication equipment(trunk lines), space application, medical and other life supporting equipments, and equipment for aircraft, military, automotive or any other application that can cause human injury or death.

cosmo reserves the right to change the specifications, data, characteristics, structure, materials and other contents at any time without notice. Please contact cosmo to obtain the latest specification.

cosmo disclaim any and all liability for any errors, inaccuracies or incompleteness contained in any datasheet or in any other disclosure relating to any product.